

Industrial Port-Powered RS232 ⇔ RS422/RS485 Converter (Part Number: CVT-485_422-1)



http://www.CommFront.com

Revision: 3.0 www.CommFront.com Page 1 of 4

Part Number: CVT-485_422-1



■ INTRODUCTION

The CVT-485_422-1 is a compact, rugged, industrial-grade, port-powered RS-232 to RS-485 / RS-232 to RS-422 converter, which can be used to convert any standard RS-232C port into a two-wire half-duplex RS-485 port, or a four-wire full-duplex RS485/RS422 port and vice versa. The unit is powered from the RS-232 data line; it also supports data direction auto-turnaround. Therefore, no external power, software drivers or flow control is required.

■ FEATURES

- Port-powered, no external power is required.
- Supports 128 nodes of RS-422/RS-485 devices.
- Operates reliably from 300 to 115,200 baud.
- Industrial grade enclosed in a rugged, rustless ABS housing.
- Plug and play (hot-pluggable, data format auto-sensing and self-adjusting).
- Data direction auto-turnaround, no software drivers or flow control is required.
- Operating temperature: -40°F to 185°F (-40°C to 85°C).
- Built-in 600W surge protection, 15kV static protection and circuit protection.
- ALL-IN-ONE rugged terminal block with optional 120Ω terminator and 5VDC input.
- Surface Mount Technology manufactured to RoHS and ISO-9001 standards.
- Safety: Strictly certified by TUV (Cert No. SG-CE-090012).
- 5-year manufacturer's warranty.

■ SPECIFICATIONS

Compatibility:	EIA/TIA RS-232C standard and RS-485/RS-422 standard			
Power Source:	Port power from RS-232 data line			
Current Consumption:	Less than 10mA			
Baud Rates:	300 to 115,200bps (auto-sensing and self-adjusting)			
Distance:	RS-232 side: 16ft (5m); RS-485/RS-422 side: Depending on power from RS-232 port, will transmit up to 4000ft (1.2km) at 19,200bps			
Connector:	RS-232 side: DB-9 Female; RS-485/RS-422 side: DB-9 Male; Termination Board: DB-9 Female and a 6-Way Terminal Block			
Maximum number of drops:	128			
End-of-Line Terminator:	120Ω (built-in, selectable)			
Surge Protection:	600W			
Static Protection (ESD):	Up to 15KV			
Dimensions (H x W x D):	0.63 x 1.3 x 3.5 in (16 x 32 x 90 mm) (with termination board)			
Weight:	1.4 oz (40 g) (with termination board)			
Operating Temperature:	-40°F to 185°F (-40°C to 85°C)			
Operating Humidity:	Up to 90% RH (no condensation)			

■ PIN ASSIGNMENT

RS-232 Side (DB-9 Female Connector):

Pin:	1	4	6	7	8	2	3	5
Signal:	DCD	DSR	DTR	CTS	RTS	TX	RX	GND
Function:	tied together			tied to	gether	TX	RX	GND

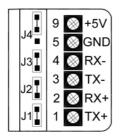
Note: Handshake lines are tied together to satisfy acknowledgement requirements.

 $RS-485/RS-422 \ \ Side \ (DB-9 \ \ Male \ \ Connector \ / \ \ Termination \ \ Board):$

DB-9 Pin:	1	2	3	4	5	6	7	8	4	
Jumper:	J2		J3			J1		J4		
	(defaul	t: ON)	(defau	lt: ON)		(default: ON)		(default: OFF)		
RS-485:	A+ (J	2 ON)	B- (J	3 ON)	GND	(J1 ON)		Terminate/remove Jumper J4		
RS-422:	(J2 (OFF)	(J3	OFF)	GND	(J1	OFF)	to turn ON/OFF the 120Ω		
	TX+	RX+	TX-	RX-				end-of-line tern	ninator	

Revision: 3.0 www.CommFront.com Page 2 of 4

ALL-IN-ONE Rugged Terminal Block:



- The numbers on the left indicate the pin assignment of DB-9 male connector (RS-485/RS-422 side).
- The unit will function correctly only when the voltage on +5V pin is around +5VDC (when RS232 port is connected). Otherwise, please check the connection. External 5VDC regulated power supply is accepted.
- The unit comes with a built-in selectable 120Ω end-of-line terminator; connect it when the data rate is over 19.2kbps or the RS485/RS422's distance exceeds 660ft (200m).

■ CONNECTIONS

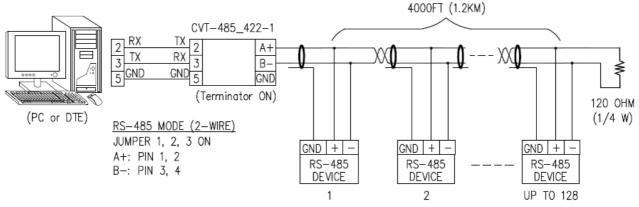


FIGURE 1: MASTER-SLAVE MULTI-DROP CONNECTIONS (RS-485)

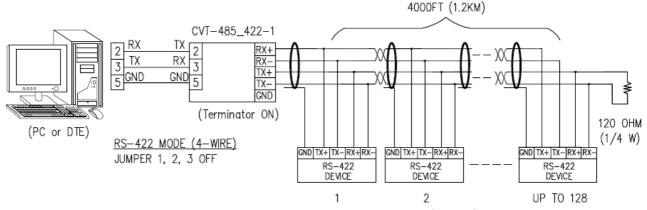
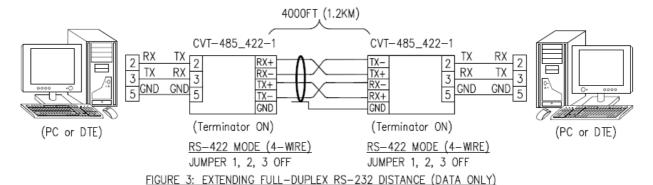
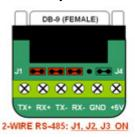
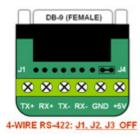


FIGURE 2: MASTER-SLAVE MULTI-DROP CONNECTIONS (RS-422)



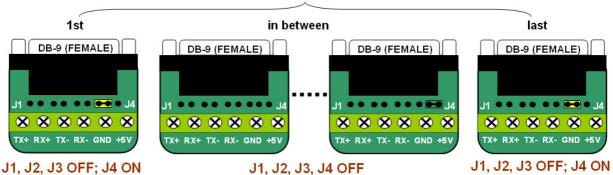
■ RS-485 / RS-422 MODE SETTING





Revision: 3.0 www.CommFront.com Page 3 of 4

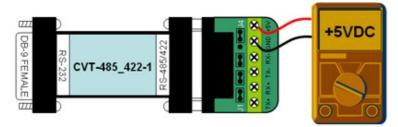
120-OHM END-OF-LINE TERMINATION 2-WIRE RS-485 BUS 1st in between last DB-9 (FEMALE) DB-9 (FEMALE) DB-9 (FEMALE) DB-9 (FEMALE) $\times \times \times \times \times \times$ TX+ RX+ TX- RX- GND +5\ TX+ RX+ TX- RX- GND +5V TX+ RX+ TX- RX- GND +5V TX+ RX+ TX- RX- GND +5V J1, J2, J3, J4 ON J1, J2, J3, J4 ON J1, J2, J3 ON; J4 OFF **4-WIRE RS-422 BUS** 1st in between last



Turn on the 120Ω end-of-line terminator on both ends of the RS-485/RS-422 bus when the data rate is over 19.2kbps or the RS-485/RS-422's distance exceeds 660ft (200m).

■ TROUBLESHOOTING

 Measure pin +5V and GND with a voltmeter, and be sure that it is around +5VDC (when RS232 port is connected). Some COM ports, such as USB-RS232 ports, come with an insufficient port power that is less than +/-5VDC; connect a regulated 5VDC power supply to the +5V input in such a case.



• Perform a loopback test by using CommFront's 232Analyzer software: Remove Jumper 1 and terminate Jumper 2 and 3 (or remove Jumper 1, 2, and 3 then connect TX+ to RX+ and TX- to RX-), then send commands from the 232Analyzer software. You should receive an echo of the commands sent. By performing a simple loopback test like this, you can test both the transmitter and receiver of the converter. This is very helpful when you are in doubt about the performance of your converter.

