

10/100M Ethernet to Fiber Optic Converter Part Number: FBR-Ethernet-2 (DIN-Rail/Wall-Mount)

Single-Mode (12.4miles/20km) or Multi-Mode (1.2miles/2km)

Connector types: ST, SC or FC



Http://www.CommFront.com

10/100M Ethernet to Fiber Optic Converter

Part Number: FBR-Ethernet-2 (DIN-Rail/Wall-Mount)



■ INTRODUCTION

The FBR-Ethernet-2 (DIN-Rail/Wall-Mount) is a economical 10/100M Ethernet to fiber optic media converter, which provides one channel for media conversion between 10/100BaseTX and 100BaseFX fiber optic links. Depending on the fiber cable and the type of media converter used, a multi-mode media converter can extend the 10/100M Ethernet distance to up to 1.2 miles (2 km), while a single-mode media converter can extend the distance to up to 12.4 miles (20 km). The FRB-Ethernet-2 is a plug and play unit featuring auto-negotiation for half or full-duplex and 10 or 100Mbps data rates, it also supports MDI (straight-through) and MDIX (crossover) cables, no DIP switch or jumper settings are required.

■ FEATURES

- Enclosed in a rugged, rustless ABS housing.
- Direct DIN-Rail or wall/panel mounting without using any unsecured brackets or adapters.
- Converts 10/100BaseTX to 100BaseFX fiber optic links.
- Transmits 10/100M Ethernet data over a long distance through fiber cables (Multi-mode: 1.2 miles or 2 km; Single-mode: 12.4 miles or 20 km).
- Auto-negotiation of speed and duplex mode on TX port.
- Auto-MDIX on TX port.
- Store-and-forward mechanism.
- LED indications.
- Single or Multi-mode, with ST, SC or FC connectors.
- A wide range of fiber optic cables is supported.
- Built-in surge protection, static protection and circuit protection.
- Surface Mount Technology manufactured to RoHS and ISO-9001 standards.
- CE/FCC certified.
- 5 Year manufacturer's warranty.

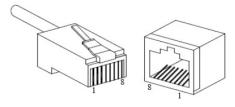
■ SPECIFICATIONS

JI LOII ICA I I ONO			
Compatibility:	IEEE802.3 10Base-T; IEEE802.3u 100Base-TX and 100Base-FX		
Power Source:	9 to 30VDC (External AC to DC power adapter included)		
External AC/DC Power Adapter:	9VDC/500mA (Input: 100~240VAC 50/60Hz, US type A plug)		
Features:	Auto-negotiation for half/full-duplex and 10/100M on TX port;		
	Auto-MDIX on TX port		
Switching Method:	Store-and-forward		
Speed:	10BaseT: 10/20Mbps for half/full-duplex		
	100BaseT: 100/200Mbps for half/full-duplex		
Current Consumption:	Less than 200mA		
Wavelength:	1310nm		
Usable Fiber Optic Cables:	Multi-mode: 50/125, 62.5/125μm		
	Single-mode: 8.3/125, 8.7/125, 9/125, 10/125μm		
Distance (Ethernet):	10BaseT: Cat. 3, 4, 5 up to 328ft (100m)		
	100BaseT: Cat. 5 up to 328ft (100m)		
Distance (Fiber Lines):	Multi-mode: 1.2 miles (2km); Single-mode: 12.4 miles (20km)		
Connectors (Ethernet/Power):	RJ45 (Female) / Terminal Block (9-way)		
Connectors (Fiber Links):	2x ST Connector, 2x SC Connector or 2x FC Connector		
Surge Protection:	600W		
Electro-Static Discharge (ESD):	Up to 15KV		
Dimensions (H x W x D):	ST: 4.9 x 2.9 x 1.3 in (125 x 73 x 33 mm)		
	SC: 4.7 x 2.9 x 1.3 in (120 x 73 x 33 mm)		
	FC: 4.6 x 2.9 x 1.3 in (117 x 73 x 33 mm)		
Weight:	ST: 4.6 oz (130 g) / SC: 4.6 oz (129 g) / FC: 4.6 oz (129g)		
Operating Temperature:	32°F to 158°F (0°C to 70°C)		
Operating Humidity:	0 to 90% Non-condensing		

CONNECTIONS FBR-ETHERNET-2 FBR-ETHERNET-2 (DIN-Rail/Wall-Mount) (DIN-Rail/Wall-Mount) FIBER LINKS (2x) RX PC, HUB OR PC, HUB OR RX RX **SWITCH** SWITCH TX CAT 5E CABLE CAT 5E CABLE MULTI-MODE: 1.2 MILES (2KM) 328FT (100M) 328FT (100M) SINGLE-MODE: 12.4 MILES (20KM)

FIGURE 1: FBR-ETHERNET-2 CONNECTION DIAGRAM

■ RJ45 / TERMINAL BLOCK PIN ASSIGNMENT



RS45	Terminal Block
1	TX+
2	TX-
3	RX+
6	RX-
4,5,7,8 (Not Connected)	-

■ INSTALLATIONS

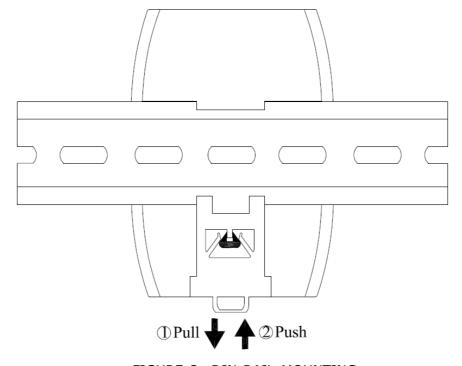


FIGURE 2: DIN-RAIL MOUNTING

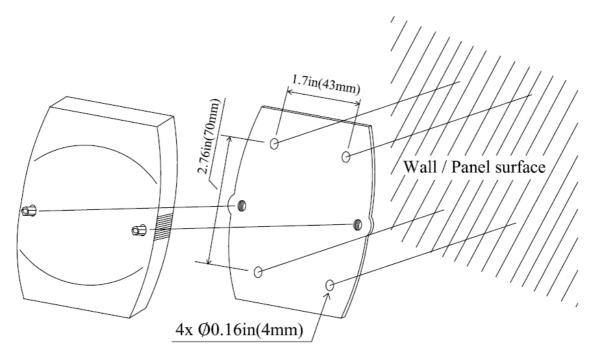


FIGURE 3: WALL/PANEL MOUNTING

■ LED INDICATIONS (FRONT VIEW)

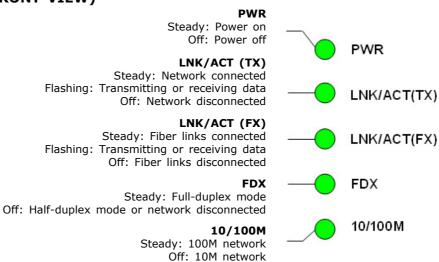


FIGURE 4: FBR-ETHERNET-2 LED INDICATIONS

■ TROUBLESHOOTING

- Make sure the Power is connected and turned on.
- Check the connections according to the above "CONNECTIONS" diagram (Figure 1).
- Check the LED status and identify the possible problems by using the table below:

LED	State	Indication
PWR (Power)	Steady	Power on
	Off	Power off
LNK/ACT (TX)	Steady	Network connected
(TX Port Link/Activity)	Flashing	Transmitting or receiving data
	Off	Network disconnected
LNK/ACT (FX)	Steady	Fiber links connected
(FX Port Link/Activity)	Flashing	Transmitting or receiving data
	Off	Fiber links disconnected
FDX	Steady	Full-duplex mode
	Off	Half-duplex mode or network disconnected
10/100M	Steady	100M network
	Off	10M network or network disconnected